

October 19, 2017

SUBJECT		Action
FIRST 5 IMPACT IMPLEMENTATION AND EVALUATION UPDATE	\boxtimes	Information
Strategic Priority Area 1. Children and Families: Support children prenatal through age 5 and their families by providing culturally and linguistically effective resources, knowledge, and opportunities for them to develop the skills needed to achieve their optimal potential in school and life.		
Goal 1.2. Early Learning: Children birth through age 5 benefit from high quality early education, early intervention, family engagement, and support that prepares all children to reach their optimal potential in school and life.		

SUMMARY OF THE ISSUE

This agenda item describes key implementation and evaluation activities for First 5 IMPACT (Improve and Maximize Programs so All Children Thrive).

RECOMMENDATION

This is an information-only item. First 5 California (F5CA) staff is not requesting action at this time.

BACKGROUND OF KEY ISSUES

First 5 IMPACT includes participation of 58 counties organized within 48 consortia and 10 Hub regions.

Staff will summarize progress of First 5 IMPACT's implementation and evaluation in the attached presentation.

Additional information is available on the First 5 IMPACT webpage at http://www.ccfc.ca.gov/programs/programs/programs/programs/ impact.html.

SUMMARY OF PREVIOUS COMMISSION DISCUSSION AND ACTION

Commissioners approved \$190 million in support of First 5 IMPACT at the April 23, 2015, Commission meeting. On July 2, 2015, F5CA released the First 5 IMPACT Request for Application for eligible county-level partners. Staff provided an update on the status of First 5 IMPACT at the July 23, 2015, Commission meeting.

ATTACHMENTS

A. First 5 IMPACT Implementation and Evaluation Update PowerPoint Presentation

First 5 IMPACT Implementation and Evaluation Update

October 19, 2017

First 5 California Commission Meeting




What is a Quality Rating and Improvement System (QRIS)?

- Quality standards
- A process for supporting quality improvement
- Provision of *incentives*
- A process for *monitoring* standards
- Dissemination of *information* to parents and the public about program quality

\$190 Million + \$41,980,184 in match to date





What is the purpose of First 5 IMPACT?

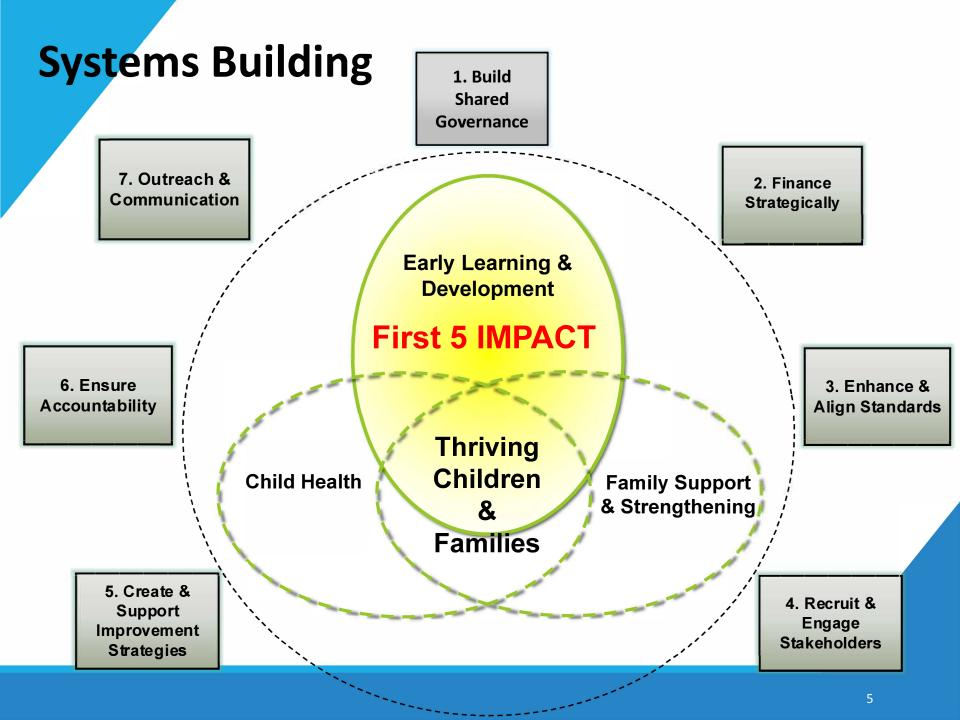
First 5 IMPACT funding is allocated to support a network of local quality improvement systems (Consortia) to better coordinate, assess, and improve the quality of early learning settings across

California

Improve and Maximize Programs so All Children Thrive

Overview

- \$190 million over 5 years (FY 2015–20)
- Supports quality improvement across all early learning setting types, including alternative and family, friend, and neighbor (FFN)
- Aligns with and maximizes federal and state investments, leveraging local, state, and federal non-First 5 dollars
- Creates a shared focus on a common desired result: thriving children and families



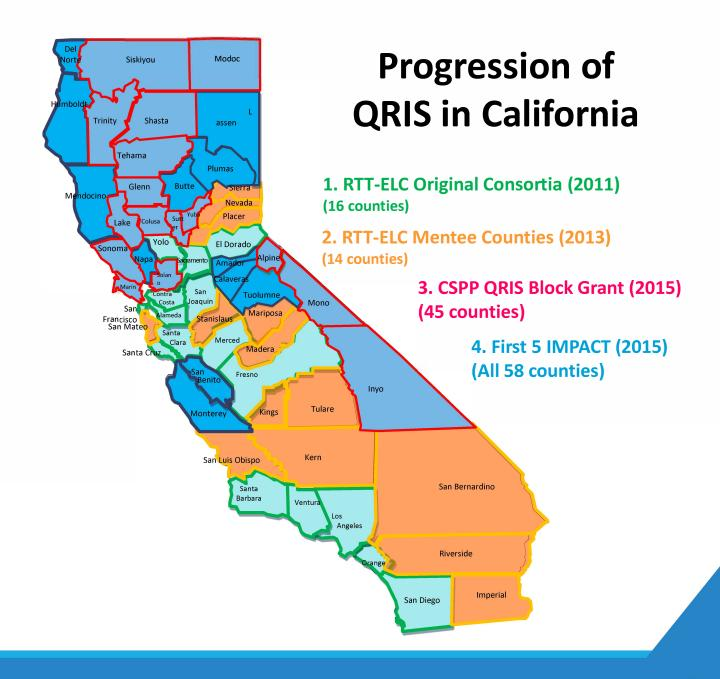
Improve and Maximize Programs so All Children Thrive

- All 58 counties are participating
- 48 lead agencies (5 multi-county regions)
- 32 consortia implementing QRIS for a majority of sites
- 16 consortia implementing quality improvement systems (QIS)
- 4601 sites targeted

Alignment with Other Programs

First 5 IMPACT leverages other initiatives and funding sources to expand efforts and reach more diverse settings. Those initiatives include:

- California Department of Education (CDE) California State Preschool Program (CSPP) QRIS Block Grant
- Infant/Toddler QRIS Block Grant (CDE)
- Race to the Top-Early Learning Challenge (Federal grant to CDE)
- Child Care and Development Block Grant Quality Improvement investments (e.g., CDE Quality Projects)
- Local quality projects



Improve and Maximize Programs so All Children Thrive

Key Focus Areas

- 1. \$122 million for county Lead Agencies to support local QRIS and improving the quality of early learning sites across setting-types, including licensed and legally license-exempt care
- 2. \$18 million for First 5 county commissions to support regional coordination of local quality improvement training and technical assistance
- 3. \$28 million for state-level support of quality improvement statewide training and technical assistance (T&TA)
- 4. \$22 million for evaluation and research on the First 5 IMPACT approach, including providing consortia with support to expand local QRIS databases

Improve and Maximize Programs so All Children Thrive

What types of sites can participate?

Early learning settings (sites) eligible to participate in First 5 IMPACT and may include the following:

- Licensed centers
- Licensed family child care homes (FCCH)
- License-exempt providers, such as centers and FFN
- Alternative settings, including unlicensed community and home-based settings that provide early learning and school readiness services to parents and young children



10 regions statewide

 Coordinate assessor management, training, and technical assistance

Support capacity of consortia in the region

Note: Regions adopted from the First 5 IMPACT Regional Coordination and Training and Technical Assistance Hub Regions

Modoc

Lassen

Plumas

Nevada

El Dorado

Merced Madera

San Luis

Obispo

Santa

Barbara /

Stanislaus

Tuolumne

Mariposa

Mono

Kern

Ventura

6

8

Inyo

Riverside

San Diego

Imperial

Siskivou

Tehama

Glenn

San Francisco

Santa Cruz

San Mated

Humboldt

Trinity

Mendocine

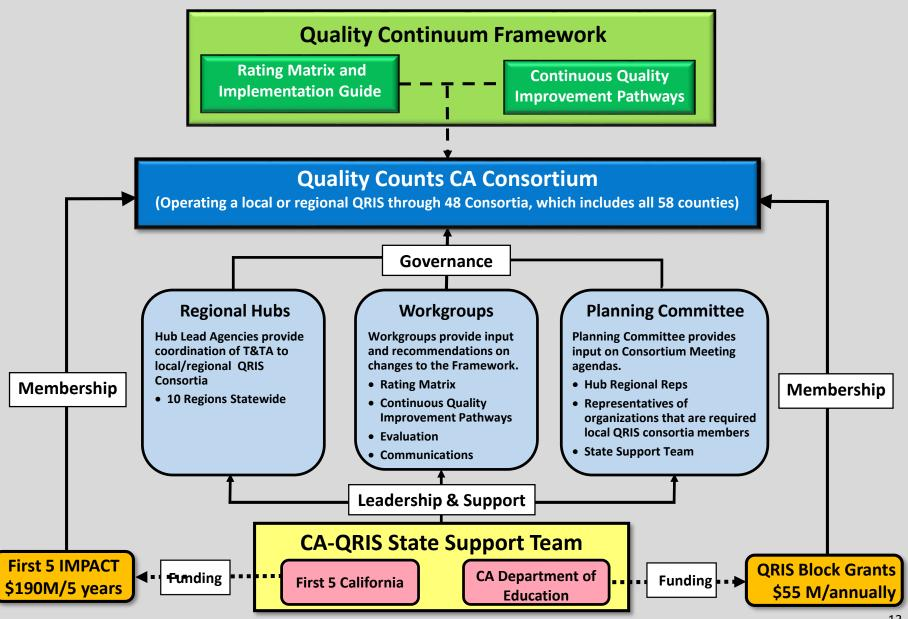
Improve and Maximize Programs so All Children Thrive

State-Level Systems Support and Statewide T&TA – approximately \$28 million

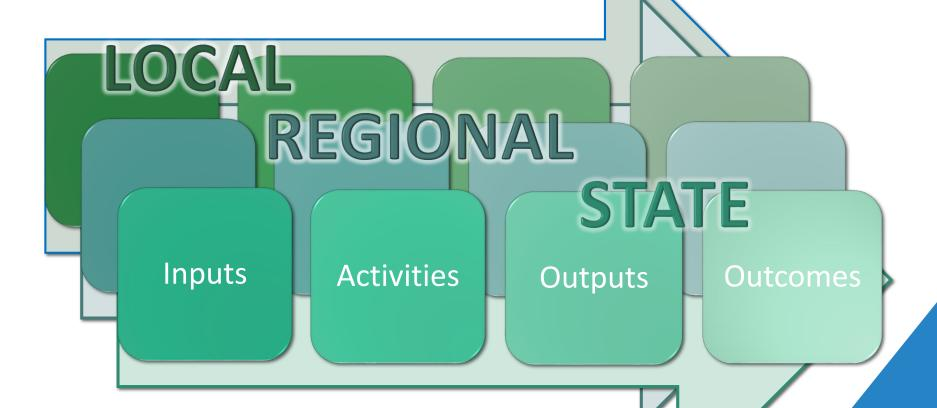
First 5 IMPACT's state-level system supports and statewide T&TA include projects and resources in two major system areas:

- 1. State, Regional, and Local System Supports
- 2. Training and Technical Assistance Infrastructure

Quality Counts California



Evaluation Layers



Evaluation Plan – Goals

First 5 IMPACT

Evaluation is intended to:

- Provide feedback to support continuous quality improvement of systems work
- Help tell the story of the F5CA investment

Quality Counts CA

Evaluation is intended to:

- Determine conditions under which QRIS improves child and family outcomes
- Understand the cost of quality

Theory of Change for Evaluation Design

Context (state, region, local)

Characteristics of Consortia, Hubs, programs, educators, families

Changes over time

CA-QRIS
Implementation
Strategies to improve system functioning

Influence = Change

Process Outcomes

- System
 efficiency
 effectiveness
- Cost of quality

Outcomes:

- Child
- Family
- Provider
- System

First 5 IMPACT Evaluation

(data, rating, CQI, etc.)

CA-QRIS Evaluation
Request For Proposal (RFP)

First 5 IMPACT Evaluation

Evaluation topics (examples):

Context (state, regional, local)

- QRIS framework and investments
- Local and regional partners, and their roles
- Characteristics of programs, educators, and families

Implementation (state, regional, local)

- Quality, fidelity, and coordination (rating, coaching, training)
- Efficiencies and reduced duplication of services
- Participation in statewide T&TA opportunities
- Engagement of alternative settings

Audience:

- First 5 CaliforniaCommission
- Quality Counts CAConsortium and StateSupport Team

Quality Counts CA Evaluation

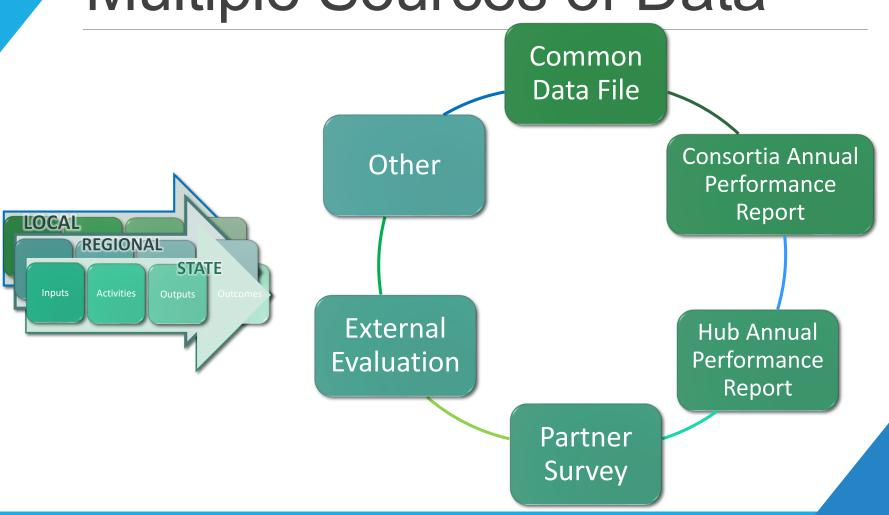
Evaluation topics (examples):

- Rated and non-rated factors that contribute to improved child outcomes
- Cost of improving quality
- Circumstances under which QRIS creates market demand for quality
- How the QRIS and Rating Matrix applies to different types of early childhood settings

Audience:

- Public
- Legislators

Multiple Sources of Data

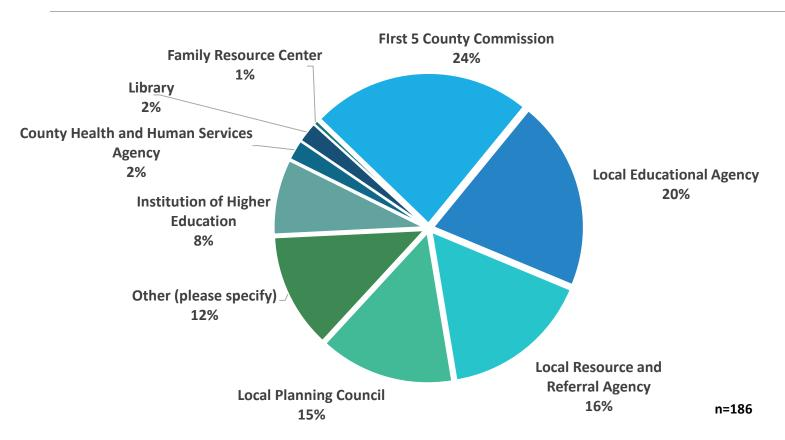


Data Sources for First 5 IMPACT Evaluation


	Consortium APR	Hub APR	Partner Survey	Common Data File	Workforce Registry	Interview Data	State Support Team	Historical documents	Targeted evaluation of state funded projects
1. Context (including changes over time)									
CA QRIS framework, investments, and overall structure							X	X	Χ
Local and regional QRIS implementation, partners and their roles and relationships in the local/regional system	X	X	X			X			
Characteristics of programs, educators, and families				Χ	X				
2. Implementation									
State systems to support quality, fidelity, and coordination (rating, coaching, training)							X		X
Local and regional approaches to improve efficiencies and reduce duplication of services	X	X	X		X	X			Х

Partner Survey (Example Respondents FY 2015-16)

Participating Agency Types



Next Steps – Next Presentation



- Summary of statewide participation from the Common Data File
- Survey-specific and triangulated highlights from the Partner Survey, and Hub and Consortia APRs
- Recommendations for further analysis (and method/timeline for sharing)
- Progress on the QRIS Evaluation RFP